


# JOBST® FarrowWrap® Measuring step-by-step guide



Once you have the measurements, the order form will guide you on which size to order



# Measuring for the JOBST FarrowWrap

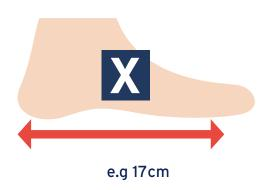
## **FOOTPIECE**

#### INTRODUCTION

Two measurements required







#### **FOOT LENGTH**

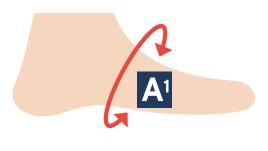
Straight measurement from back of the heel to base of the **little toe** 

This is measurement X

### MID-FOOT CIRCUMFERENCE

The midfoot measurement is a circumferential measurement taken at the midfoot point





e.g 22cm

### **HOW TO USE THE FORM**

- Mark all sizes your measurement fits into
- Choose the column with the most values in (X Small to X Large)
- Choose which length (X) row has the most values in

In this example it's an X-SMALL REGULAR length fit

		X Small	Small	Medium	Large	X Large
	Al Mid-foot	22-24cm	25-27cm	28-30cm	31-34cm	35-40cm
- 1	X Regular	15-17cm	16-19cm	18-20cm	19-22cm	21-24cm
	X Tall	18-20cm	20-22cm	21-23cm	23-25cm	25-27cm

# Measuring for the JOBST FarrowWrap

## **LEGPIECE**

#### INTRODUCTION

Three measurements required







Ankle circumference



Thigh length



#### **CALF CIRCUMFERENCE**

Taken at the widest part of the calf

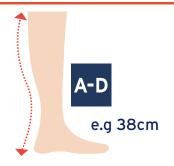
This is measurement C

#### ANKLE CIRCUMFERENCE

Taken at the narrowest part of the ankle.

#### This is measurement B





### **LEG LENGTH**

Measure from the back of the leg, from the floor to 2cm below the crease of the knee, following the contour of the leg

#### This is measurement A-D

## **HOW TO USE THE FORM**

- Mark all sizes your measurement fits into
- Choose the column with the most values in (X Small to X Large)
- Choose which length
   (A-D) row has the most values in

	X Small	Small	Medium	Large	X Large
Mid-calf	36-43cm	42-50cm	48-58cm	53-63cm	58-68cm
Ankle	21-25cm	25-30cm	30-36cm	36-42cm	42-50cm
A-D Regular	35-39cm	37-41cm	39-43cm	41-45cm	42-46cm
A-D Tall	40-44cm	42-46cm	44-48cm	46-50cm	47-51cm

In this example it's an X-SMALL REGULAR length fit

# Measuring for the JOBST FarrowWrap

# **THIGHPIECE**

#### INTRODUCTION

Three measurements required



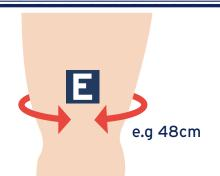
Above knee circumference



Groin circumference



Thigh length



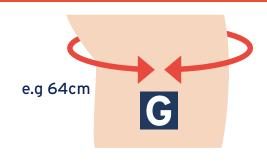
#### **ABOVE KNEE CIRCUMFERENCE**

Measure 5cm above the knee

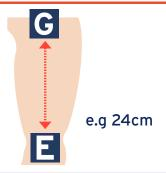
This is measurement E

#### **GROIN CIRCUMFERENCE**

Measure at the gluteal fold (where the buttock meets the leg)



#### This is measurement G



### THIGH LENGTH

Measure the length of the thigh medially (inside leg) between E and G following the contour of the leg

#### This is measurement E-G

## **HOW TO USE THE FORM**


- Mark all sizes your measurement fits into
- Choose the column with the most values in (X Small to X Large)
- Choose which length (E-G) row has the most values in

	X-Small	Small	Medium	Large	X Large
G Groin	60-70cm	65-75cm	70-80cm	75-90cm	85-100cm
Above knee	47-52cm	53-59cm	60-66cm	67-73cm	74-80cm
E-c Short	16-20cm	16-20cm	16-20cm	16-20cm	16-20cm
Regular	21-26cm	21-26cm	21-26cm	21-26cm	21-26cm
E-0 Tall	27-31cm	27-31cm	27-31cm	27-31cm	27-31cm

In this example it's an X-SMALL REGULAR length fit

# **FINALISING YOUR ORDER**

You should now have all your measurements and have been able to translate these into the sizes required





All product and PIP codes for the JOBST FarrowWrap variants can be found on the reverse of the order form

The description for the garment can then be used to raise a prescription. E.G. JOBST FarrowWrap Strong; footpiece - xsmall, regular; legpiece - xsmall, regular; thighpiece - xsmall, regular

#### SUPPORT CONTACT INFORMATION

Customer services contact number: **0845 1223450** 

Customer services email: compression.uk@jobst.com

Concierge service email: concierge.service@essity.com

Website: bsnmedical.co.uk

Twitter: @JOBSTUK